

To News Editors For Immediate Release

28 May 2013

CUHK to Release the MTR-CUHK Youth Quality of Life Index Today

As a new initiative to evaluate and promote the well-being of Hong Kong youth, the MTR-CUHK Youth Quality of Life (QoL) Index of 2013 (the Index) compiled by the Centre for Quality of Life of the Chinese University of Hong Kong (CUHK) is released today (28 May).

This is the first time a composite index has been compiled to measure and keep track of the quality of life of youth in Hong Kong. The compilation of the Index is sponsored by the MTR Corporation reflecting its ongoing commitment to foster the development of the younger generation to meet future challenges. Both the MTR Corporation and the Centre for Quality of Life, CUHK believe that the Index could provide policy makers and the community with a useful reference tool to devise appropriate policies and programmes for the betterment of youth and the society at large. It also enhances public understanding of issues that may affect quality of life of youth in Hong Kong. The first stage of the study will last for five years until 2018.

The Index consists of 26 indicators that are grouped into 8 aspects: Physical Health, Psychological Well-being, Social (including family) Well-being, Economics, Education, Politics, Living Environment, and Overall Well-being. The indicators are selected according to the coverage, measurability, representativeness, and importance to the quality of life of youth in Hong Kong.

- Physical Health: In general, the youth are satisfied with their health. Half of them do not have adequate rest and lack adequate exercise.
- Psychological Health: The General Health Questionnaire (GHQ-5) designed by Goldberg is used to look into the psychological health of the youth. It is shown that the youth tend to have negative emotions. In general, the youth are optimistic towards their future and life is meaningful to them. They have positive self-image and value themselves, are satisfied with their appearance and work ability.
- Social (including family) Well-being: The youth in Hong Kong are feeling fine with their relationships with family members and friends. They do not find difficulty in seeking help from them when needed. In daily life, they have time to have entertainment activities but sometimes, surfing on the Internet may affect their daily lives. They seldom participate in voluntary or social services. The youth seldom have the experience of being bullied nor meeting with unpleasant experience on the Internet.
- Economics: Hong Kong youth are satisfied with their material well-being and

financial conditions. Around half of them believe that their lives in the coming five years will be similar to now or even better. Nearly half of them are satisfied with their development/prospects while the other half think otherwise.

- Education: In general, youth in Hong Kong agree that they always have the opportunities to receive education and acquire knowledge and skills under the education system of Hong Kong.
- Politics: Youth in Hong Kong consider the performance of the Hong Kong Government just marginally passes the standard. They have limited influence on the government's policies. Government policies and measures fail to take care of the needs of the youth. Half of them believe that everyone is equal under the law.
- Living Environment: Youth in Hong Kong are generally satisfied with their current living environment, as well as the facilities in the neighbourhood.
- Overall Well-being: The 'Satisfaction With Life Scale' (SWLS) designed by Diener (1985) is used. It is shown that score in this area is 2.54 (with 1 being the lowest and 4 being the highest) which reflects youth are not overly satisfied with their lives.

The above is the description of the quality of life of the Hong Kong youth in 2013. The Index is set at 100. In the coming few years, the same questionnaire will be used for collecting data. If the Index of a subsequent year is above 100, it means that the quality of life of youth in Hong Kong is better than that of 2013. If the Index is below 100, it indicates that the Hong Kong youth quality of life in that year is worse than that of 2013. If the Index is 100, it indicates that the Hong Kong youth quality of life in that year is worse than that of 2013. If the Index is 100, it indicates that the Hong Kong youth quality of life in that year is comparable to that of 2013.

To motivate Hong Kong youth and improve their well-being, MTR Corporation and the Centre for Quality of Life, CUHK are jointly organising the 'MTR-CUHK Youth QoL Champions Competition'. All secondary schools were invited to join the competition. Interested schools set up a Youth QoL Champion team and submitted a proposal for organising a project to enhance the QoL of Hong Kong youth. After the first round, 10 proposals were selected and funding support of HK\$10,000 will be provided to selected teams for implementing their proposal. After completion of the projects, Gold, Silver and Bronze award winners will be selected from among the 10 proposals. The winners will receive a cash award of HK\$20,000, HK\$10,000 and HK\$5,000 respectively.

For more information on the MTR-CUHK Youth Quality of Life Index and MTR-CUHK Youth QoL Champions Competition, please visit the Centre for Quality of Life website: <u>http://www.cuhk.edu.hk/ssc/qol/chi/index.html</u>.

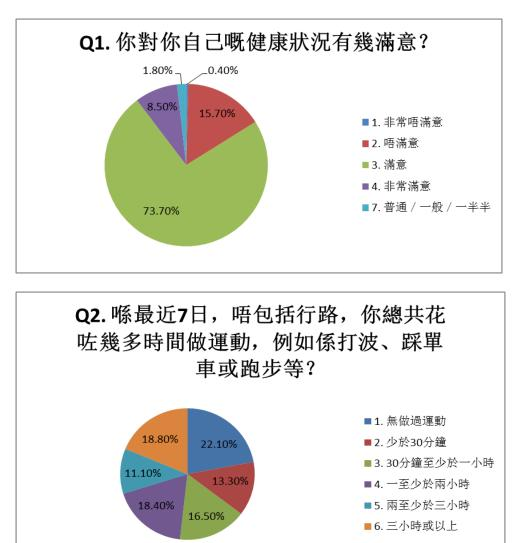
Media Enquiries: Ng S L, Associate Professor of Department of Geography and Resource Management. (Tel: 3943 6527)

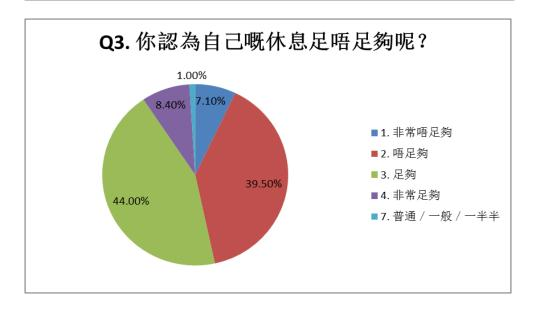
Domain	Indicator	Nature	Source
Physical health	Youth hospitalization rate	Objective	Govt. statistics
	Perceived health condition	Subjective	Survey
	Exercise participation	Subjective	Survey
	Rest	Subjective	Survey
Psychological	Psychological Distress	Subjective	Survey
well-being	Positive thinking	Subjective	Survey
	Self esteem	Subjective	Survey
Social (including	Youth crime rate	Objective	Govt. statistics
family) well-being	Security index	Subjective	Survey
	Problem behavior	Objective	Govt. statistics
	Supporting network	Subjective	Survey
	Leisure	Subjective	Survey
Economics	Index of current economic conditions	Objective	Govt. statistics
	Real wage index	Objective	Govt. statistics
	Unemployment rate	Objective	Govt. statistics
	Social mobility	Subjective	Survey
	Financial situation	Subjective	Survey
Education	Education	Subjective	Survey
	Public expenditure on education	Objective	Govt. statistics
	Participation rate in UGC tertiary programs	Objective	Govt. statistics
Politics	Government performance	Subjective	Survey
	Satisfaction with Public Policy	Subjective	Survey
	Rule of Law	Subjective	Survey
Living environment	Satisfaction with living environment	Subjective	Survey
	Satisfaction with infrastructure	Subjective	Survey
Overall well-being	General life satisfaction	Subjective	Survey

Appendix 1: Domains and Index of MTR-CUHK Youth QoL Index

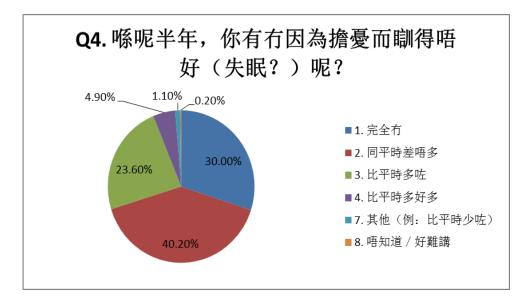
Appendix 2: MTR-CUHK Youth Quality of Life Index

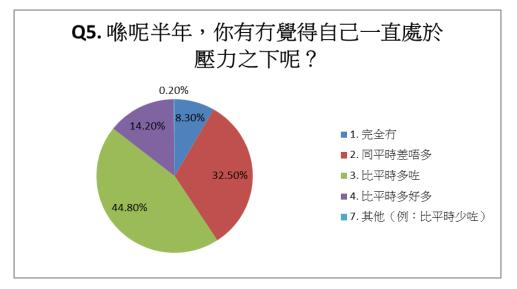
• Physical Health

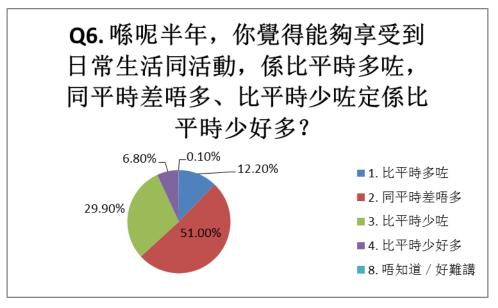


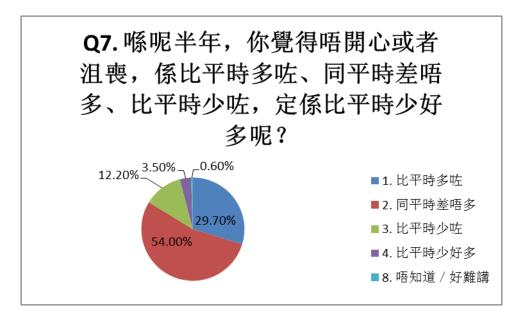


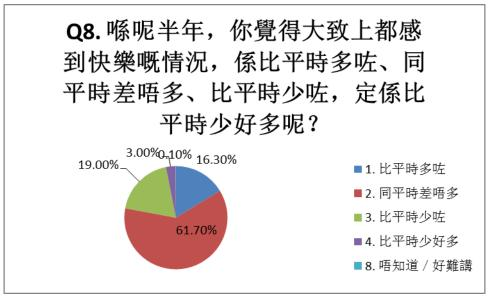
• Psychological well-being

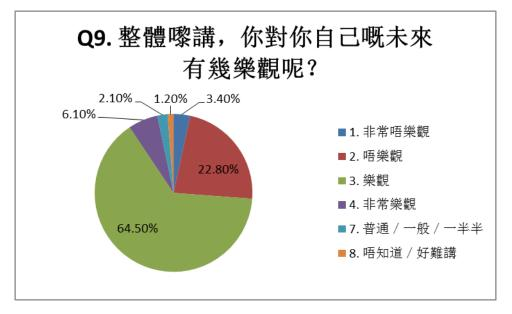


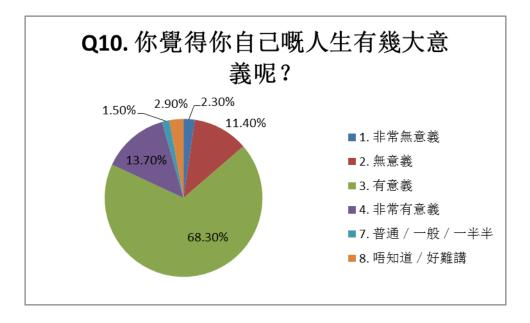


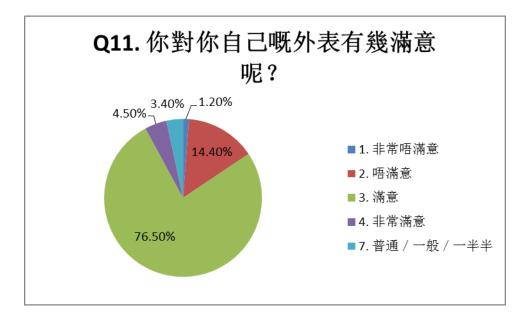


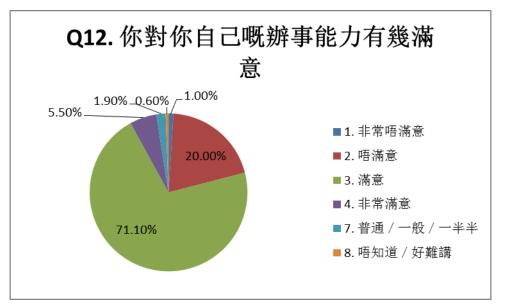


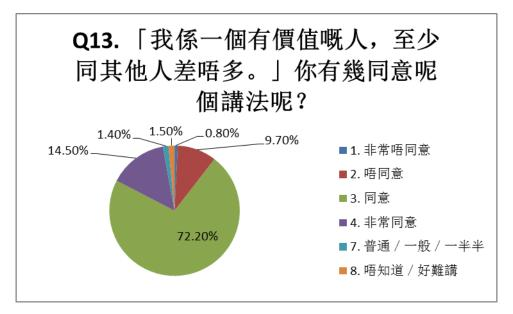




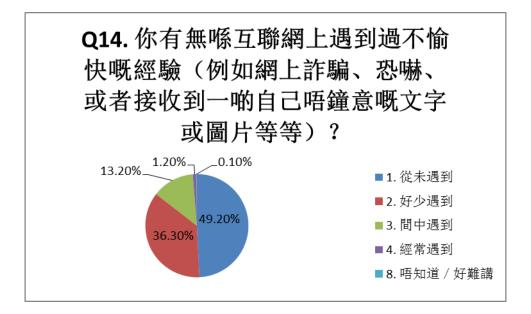


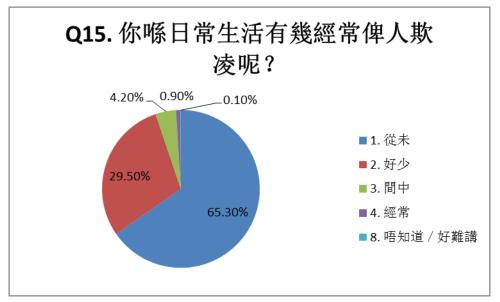


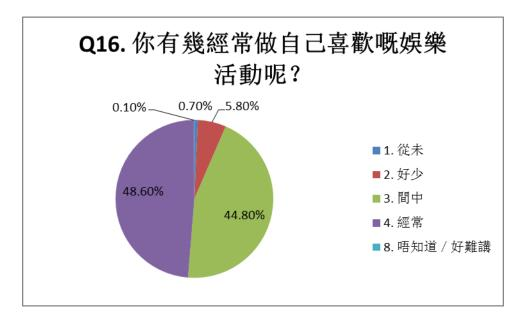


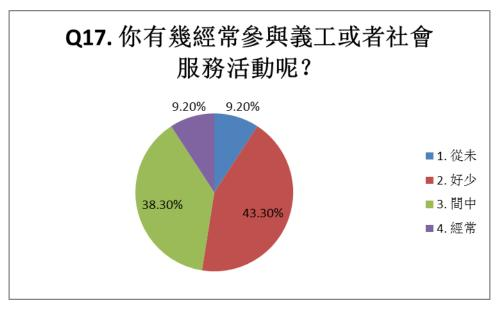


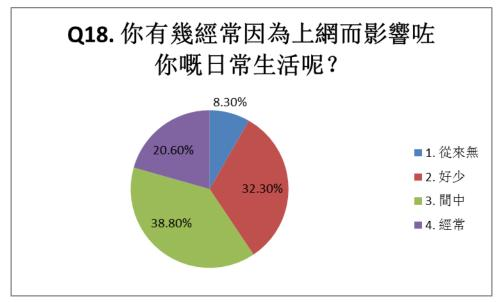
• Social (including family) well-being

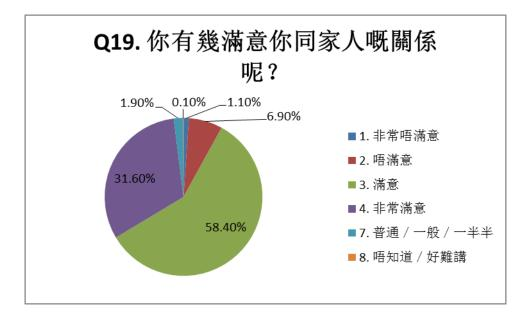


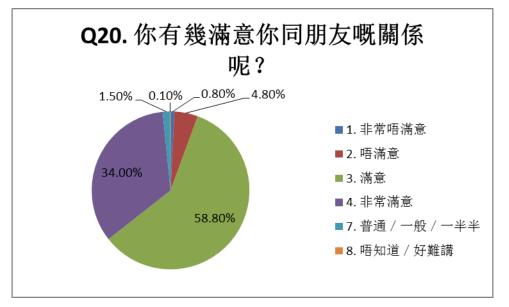


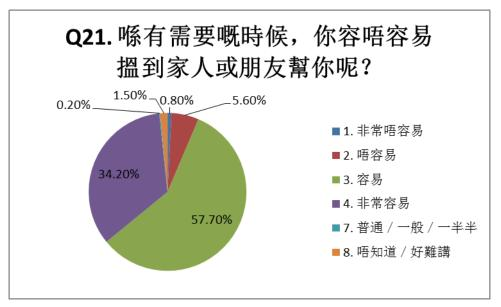




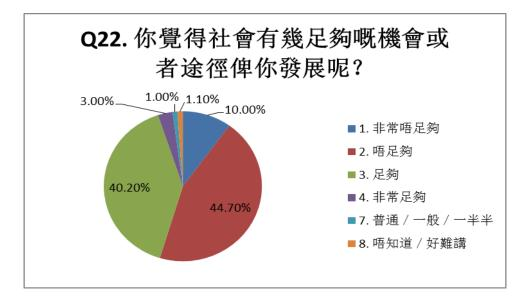


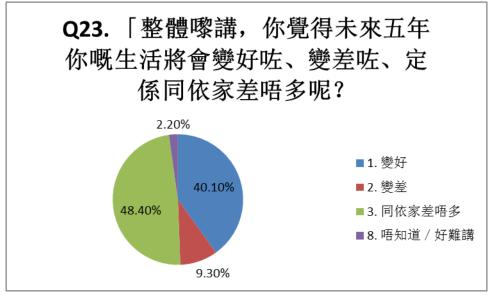


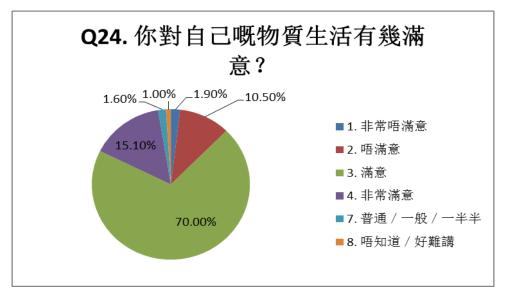


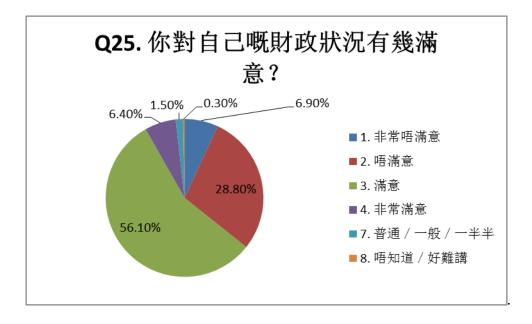


• Economics

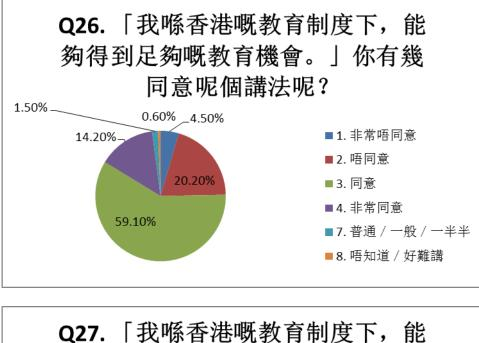


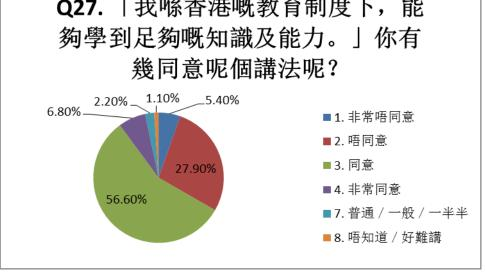




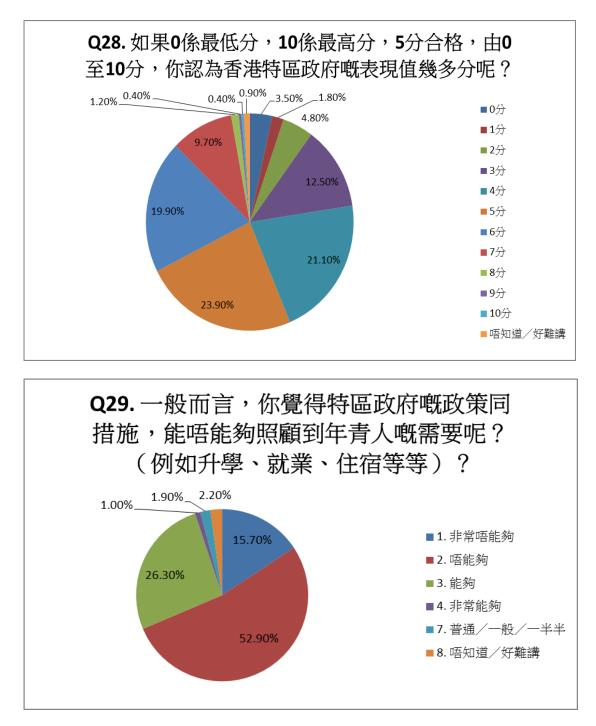


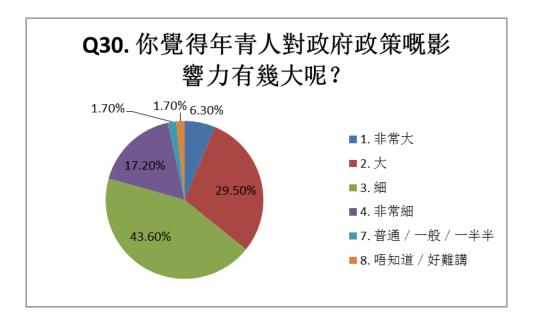
• Education

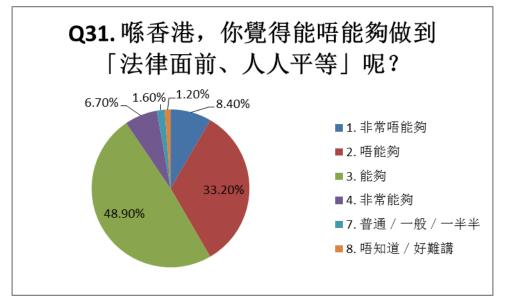




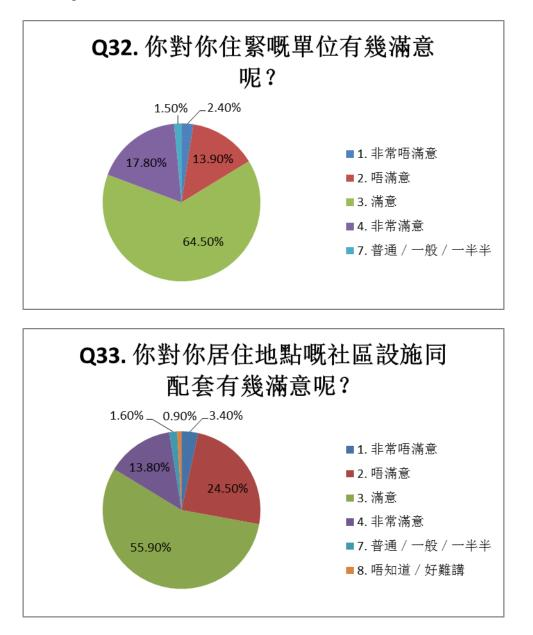
• Politics



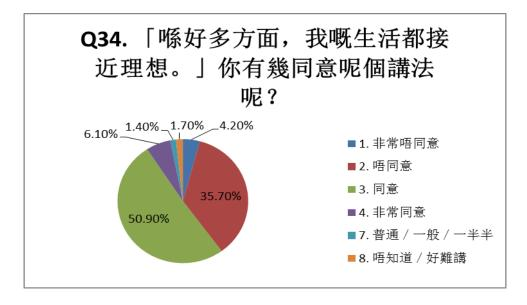


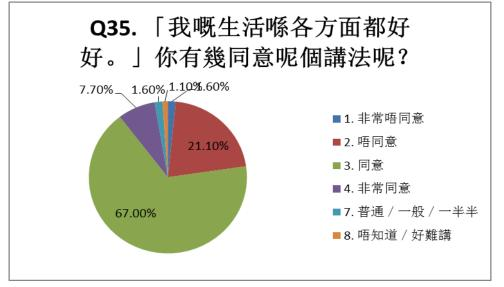


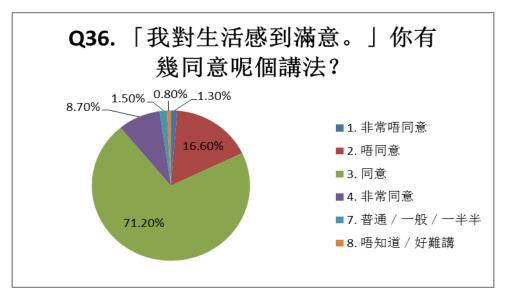
• Living Environment

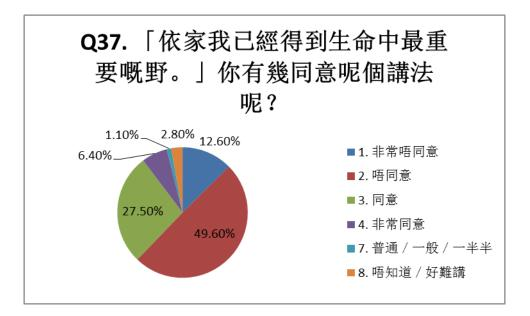


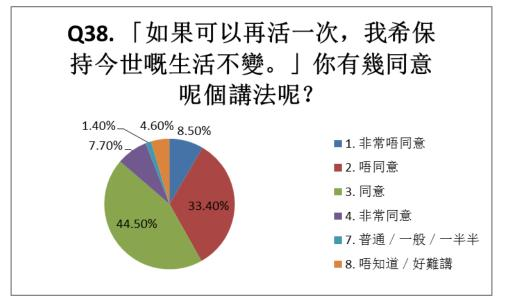
• Overall well-being



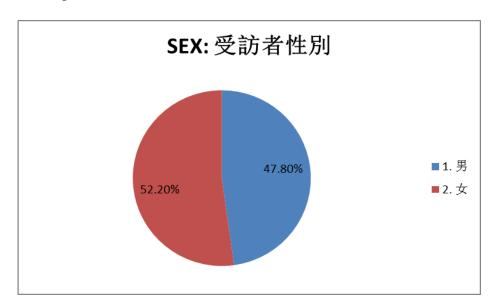


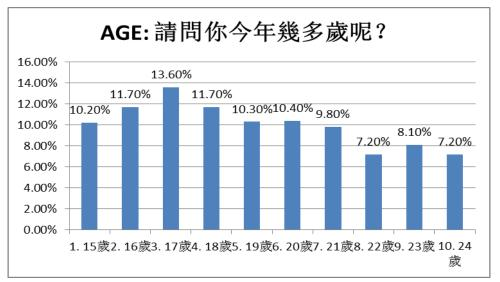


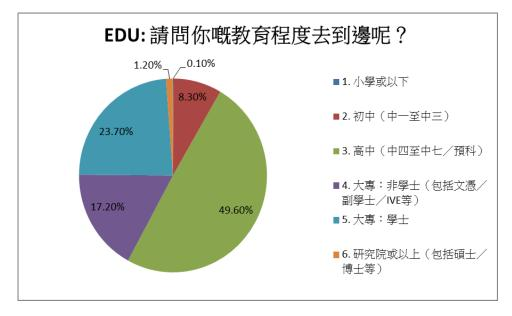


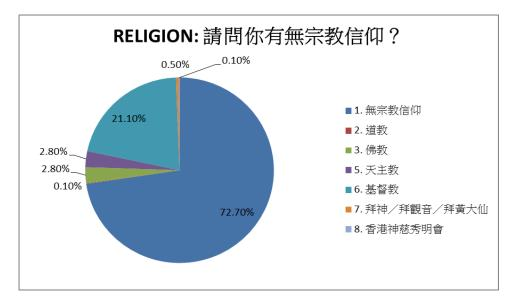


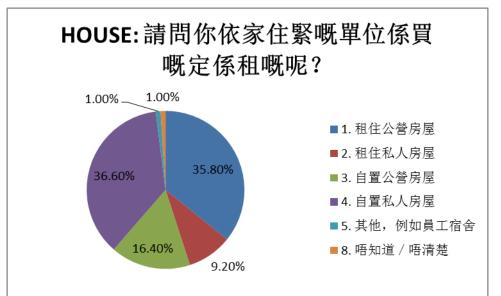
• Composition of Interviewees

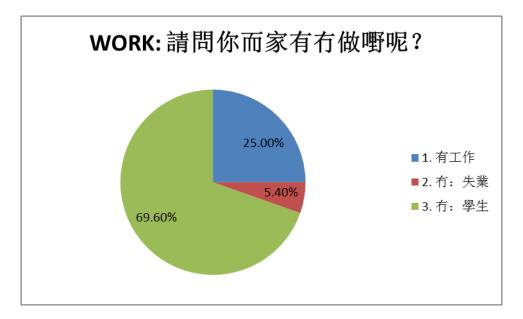


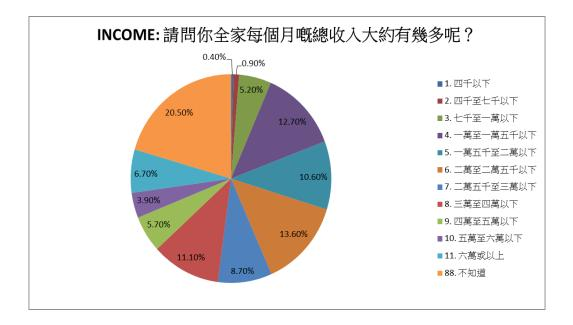












Appendix 3: Working Group of the MTR-CUHK Youth Quality of Life Index

Prof. Ng Sai Leung Director, Centre for Quality of Life Associate Professor, Department of Geography and Resource Management, CUHK Tel: 3943-6527 Email: <u>slng@cuhk.edu.hk</u>

Prof. Chong Tai Leung Associate Professor, Department of Economics, CUHK Tel: 3943-8193 Email: <u>chong2064@cuhk.edu.hk</u>

Prof. Winnie W.S. Mak Associate Professor, Department of Psychology, CUHK Tel: 3943-6577 Email: <u>wwsmak@psy.cuhk.edu.hk</u>

Prof. Ting Kwok Fai Professor, Department of Sociology, CUHK Tel: 3943-6626 Email: <u>kfting@cuhk.edu.hk</u>

Prof. Wang Qian Assistant Professor Department of Psychology, CUHK Tel: 3943-6456 Email: qianwang at psy.cuhk.edu.hk Prof. Paul S.N. Lee Dean, Faculty of Social Science Professor, School of Journalism and Communication, CUHK Tel: 3943-6234 Email: <u>plee@cuhk.edu.hk</u>

Prof. Sunny K.S. Kwong Associate Professor, Department of Economics, CUHK Tel: 3943-8198 Email: <u>kaisunkwong@cuhk.edu.hk</u>

Prof. Ng Kai Hon Assistant Professor, Department of Government and Public Administration, CUHK Tel.: 3943-7486 Email: <u>kaihonng@cuhk.edu.hk</u>

Prof. Tsou Jin Yeu Professor, School of Architecture, CUHK Tel: 3943-6558 Email: jinyeutsou@cuhk.edu.hk

Appendix 4: Ten Schools Selected for the Final Round

School/College (English)	Title of the Project	
CNEC Lau Wing Sang Secondary School	尋找遺忘的回憶	
Elegantia College	重拾本港人情味-提升港人凝聚力	
Good Hope School	Define Your Own Beauty Campaign Among Hong Kong Youths	
Marycove School	南區「耆」妙人生之旅	
Munsang College	LoBal Youth Action	
Nam Wah Catholic Secondary School	讀書無用?香港教育對學生學習動機與社會流動 的影響	
Pok Oi Hospital Tang Pui King Memorial College	了解真我•敢於實踐 'True and Dare'基層青少年 成長工作坊	
SKH Bishop Mok Sau Tseng Secondary School	A For Art	
St. Stephen's Girls' College	Eco x Cultural Elite Leaders Programme (EXCEL Tour Guide Training Programme)	
Yan Chai Hospital No.2 Sec School	微電影@公民教育-從戲劇看公民教育	